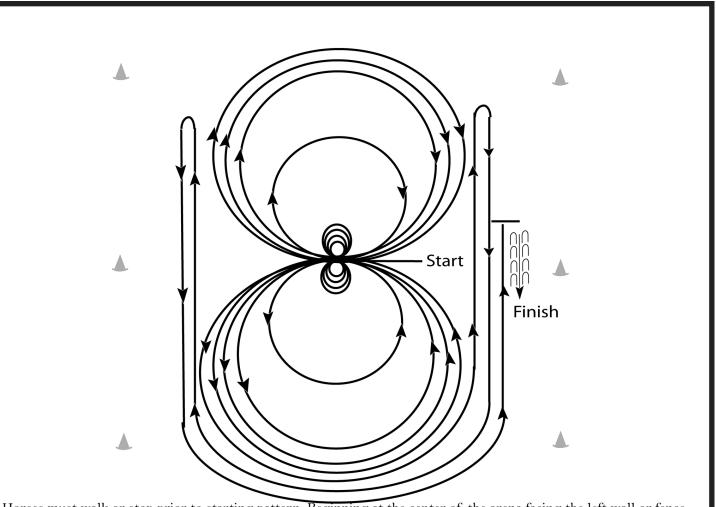
Reining (AQHA Amateur, youth, Senior Open, NQHA Maturity)

Show Date: 09-15-2017 09-17-2017



Horses must walk or stop prior to starting pattern. Beginning at the center of the arena facing the left wall or fence.

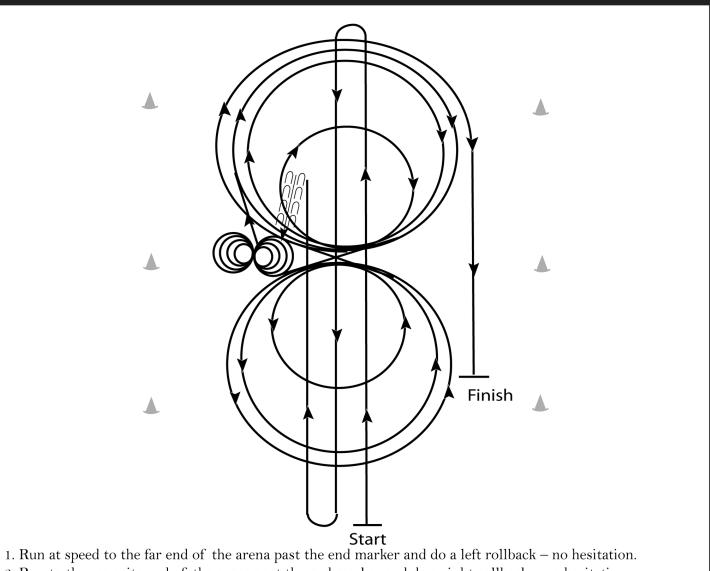
- 1. Beginning on the left lead, complete three circles to the left: the first two circles large and fast; the third circle small and slow. Stop at the center of the arena.
- 2. Complete four spins to the left. Hesitate.
- 3. Beginning on the right lead, complete three circles to the right: the first two circles large and fast; the third circle small and slow. Stop at the center of the arena.
- 4. Complete four spins to the right. Hesitate.
- 5. Beginning on the left lead, run a large fast circle to the left, change leads at the center of the arena, run a large fast circle to the right, and change leads at the center of the arena.
- 6. Continue around previous circle to the left but do not close this circle. Run up the right side of the arena past the center marker and do a right rollback at least twenty feet (6.09m) from the wall or fence no hesitation.
- 7. Continue around previous circle but do not close this circle. Run up the left side of the arena past the center marker and do a left rollback at least twenty feet (6.09m) from the wall or fence no hesitation.
- 8. Continue back around previous circle but do not close this circle. Run up the right side of the arena past the center marker and do a sliding stop at least twenty feet (6.09m) from the wall or fence. Back up at least ten feet (3m). Hesitate to demonstrate completion of the pattern.

Rider may drop bridle to the designated judge.

[R/AQHAP-5]

Reining (AQHA L1 Novice Amateur, L1 Novice Youth)

Show Date: 09-15-2017 09-17-2017



- 2. Run to the opposite end of the arena past the end marker and do a right rollback no hesitation.
- 3. Run past the center marker and do a sliding stop. Back up to the center of the arena at least ten feet (3m). Hesitate.
- 4. Complete four spins to the right.

e Show Patt

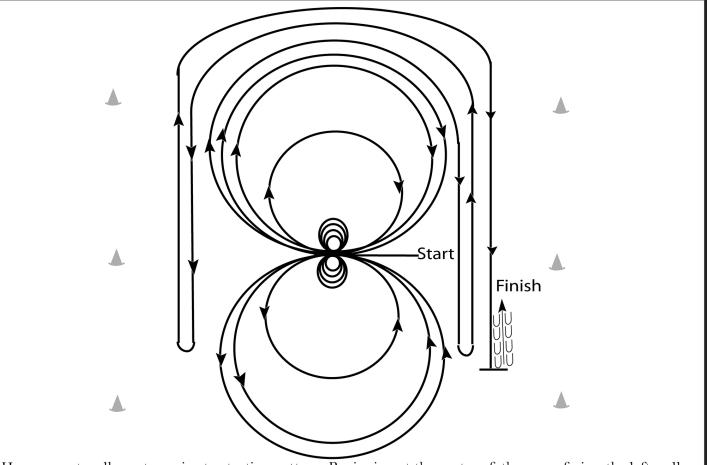
- 5. Complete four and one-quarter spins to the left so that horse is facing left wall or fence. Hesitate.
- 6. Beginning on the right lead, complete three circles to the right: the first two circles large and fast; the third circle small and slow. Change leads at the center of the arena.
- 7. Complete three circles to the left: the first two circles large and fast; the third circle small and slow. Change leads at the center of the arena.
- 8. Begin a large fast circle to the right but do not close this circle. Run straight down the right side of the arena past the center marker and do a sliding stop at least twenty feet (6.09m) from the wall or fence. Hesitate to demonstrate completion of the pattern.

Rider may drop bridle to the designated judge.

[R/AQHAP-7]

Reining (AQHA Open Junior, NQHA Futurity)

Show Date: 09-15-2017 09-17-2017



Horses must walk or stop prior to starting pattern. Beginning at the center of the arena facing the left wall or fence.

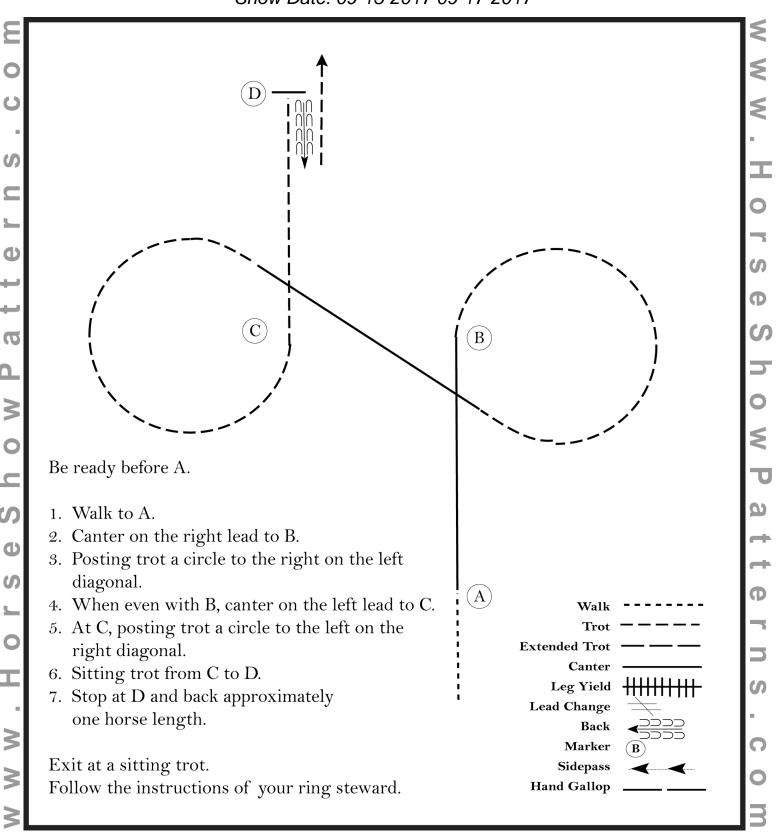
- 1. Complete four spins to the left.
- 2. Complete four spins to the right. Hesitate.
- 3. Beginning on the right lead, complete three circles to the right: the first circle large and fast; the second circle small and slow; the third circle large and fast. Change leads at the center of the arena.
- 4. Complete three circles to the left: the first circle large and fast; the second circle small and slow; the third circle large and fast. Change leads at the center of the arena.
- 5. Begin a large fast circle to the right but do not close this circle. Run straight down the right side of the arena past the center marker and do a left rollback at least twenty feet (6.09m) from the wall or fence
- no hesitation.
- 6. Continue back around the previous circle but do not close this circle. Run down the left side of the arena past the center marker and do a right rollback at least twenty feet (6.09m) from the wall or fence
- no hesitation.
- 7. Continue back around the previous circle but do not close this circle. Run down the right side of the arena past the center marker and do a sliding stop at least twenty feet (6.09m) from the wall or fence. Back up at least ten feet (3m). Hesitate to demonstrate completion of the pattern.

Rider may drop bridle to the designated judge.

[R/AQHAP-8]

Hunt Seat Equitation (AQHA L1 Novice Amateur, L1 Novice Youth)

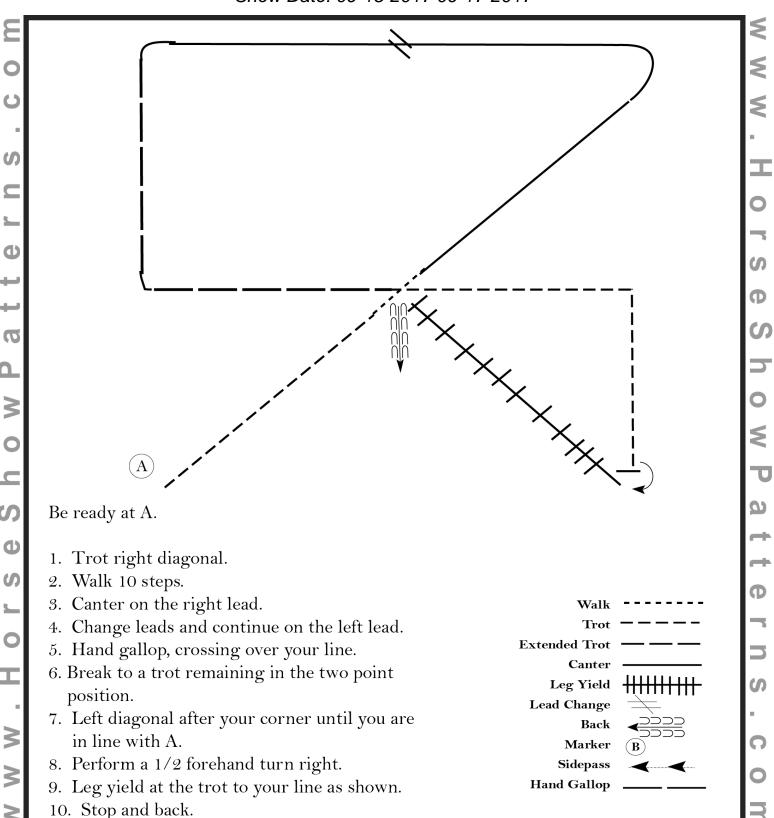
Show Date: 09-15-2017 09-17-2017



[HSE/2-41]

Hunt Seat Equitation (AQHA Amateur, Youth)

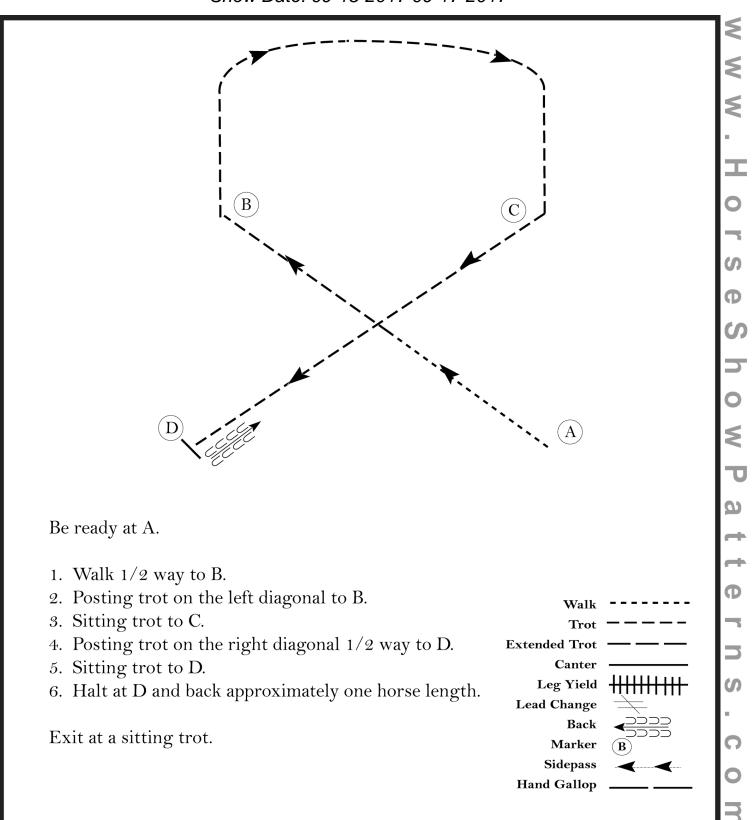
Show Date: 09-15-2017 09-17-2017



[HSE/3-106]

Hunt Seat Equitation (NQHA Walk & Trot)

Show Date: 09-15-2017 09-17-2017

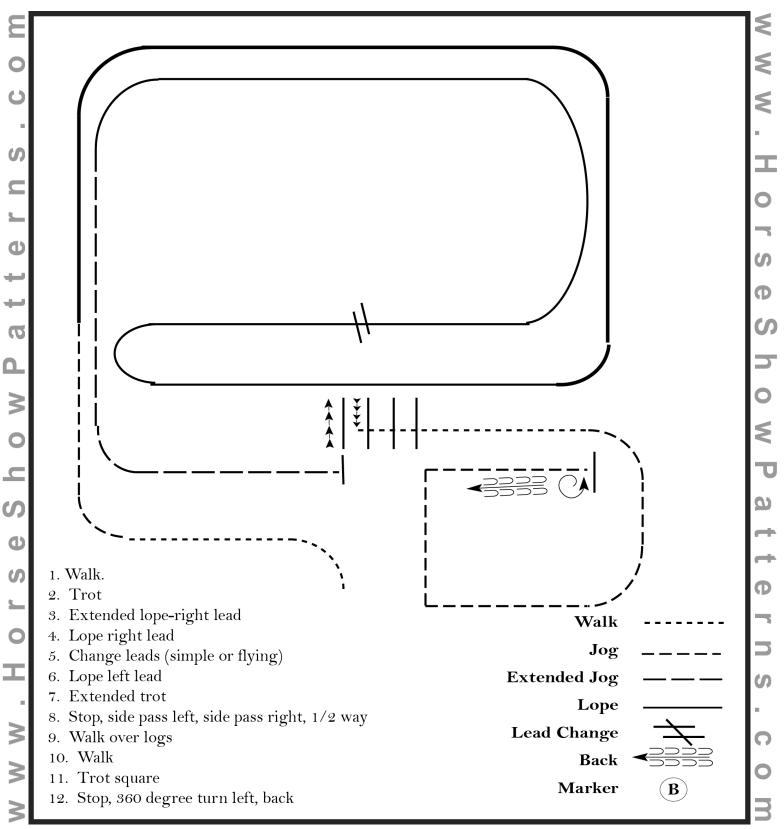


e Show P

[HSE/WT-23]

Ranch Riding (AQHA Amateur, Youth, Open)

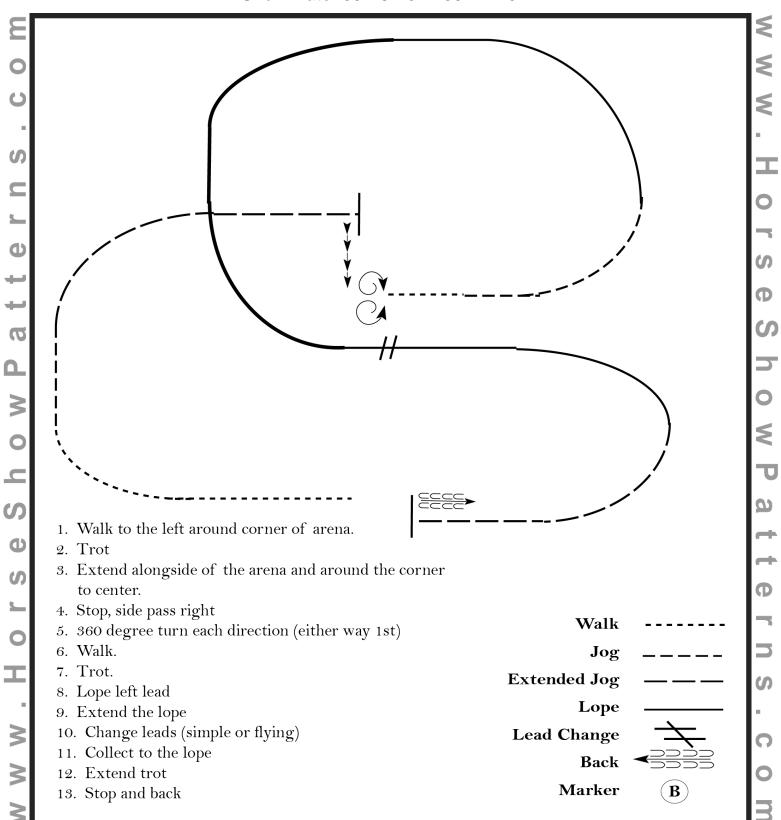
Show Date: 09-15-2017 09-17-2017



[RR/5]

Ranch Riding (AQHA L1 Green, NQHA instapklasse)

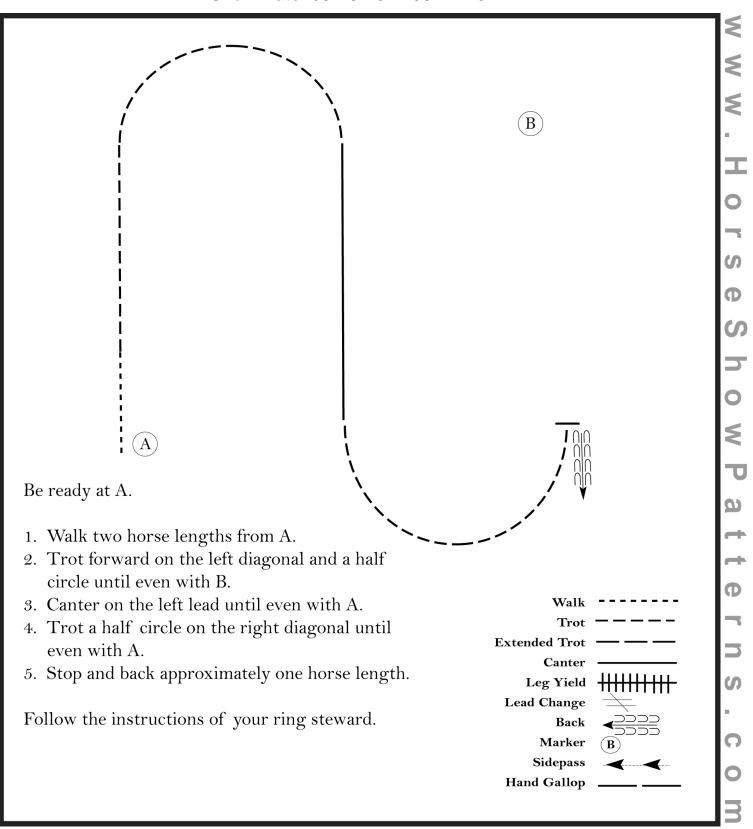
Show Date: 09-15-2017 09-17-2017



[RR/3]

Hunt Seat Equitation (NQHA instapklasse)

Show Date: 09-15-2017 09-17-2017



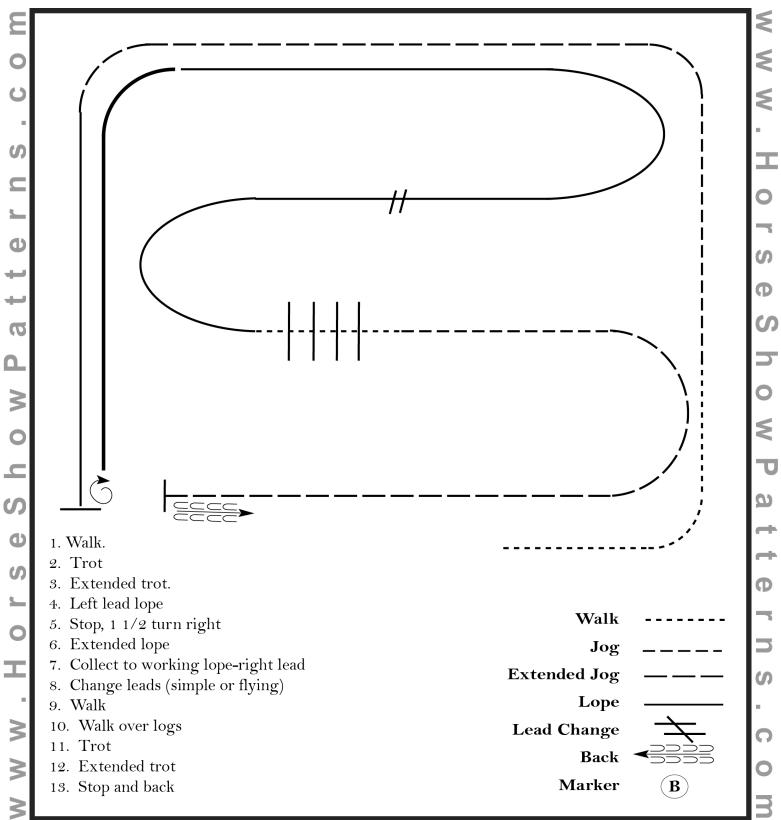
Ф

seShowP

[HSE/1-57]

Ranch Riding (AQHA L1 Novice Amateur, L1 Novice Youth)

Show Date: 09-15-2017 09-17-2017

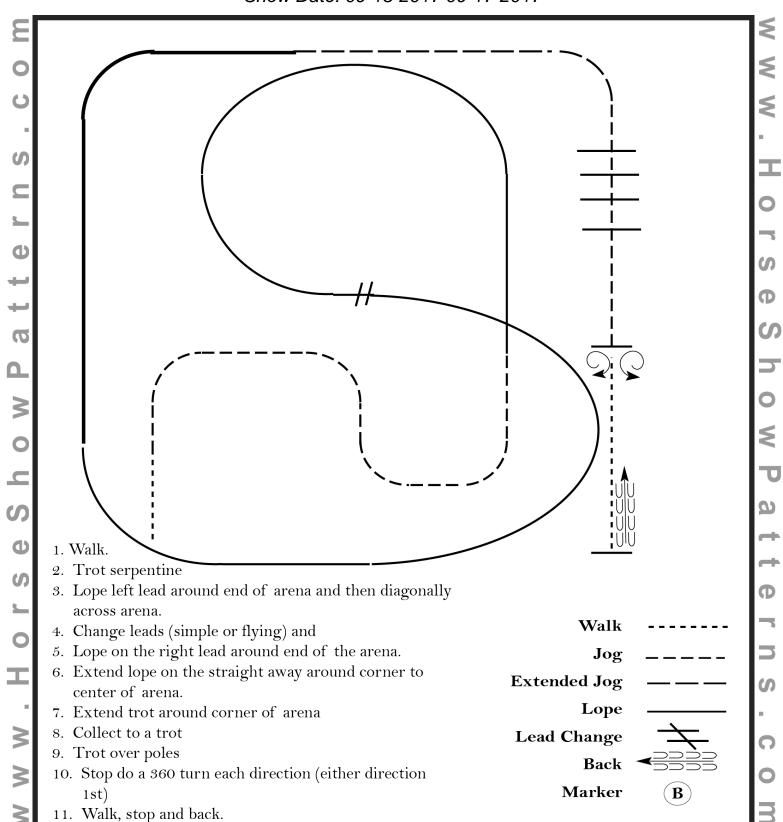


Pattern Provided by:

[RR/2]

Ranch Riding (NQHA Jackpot)

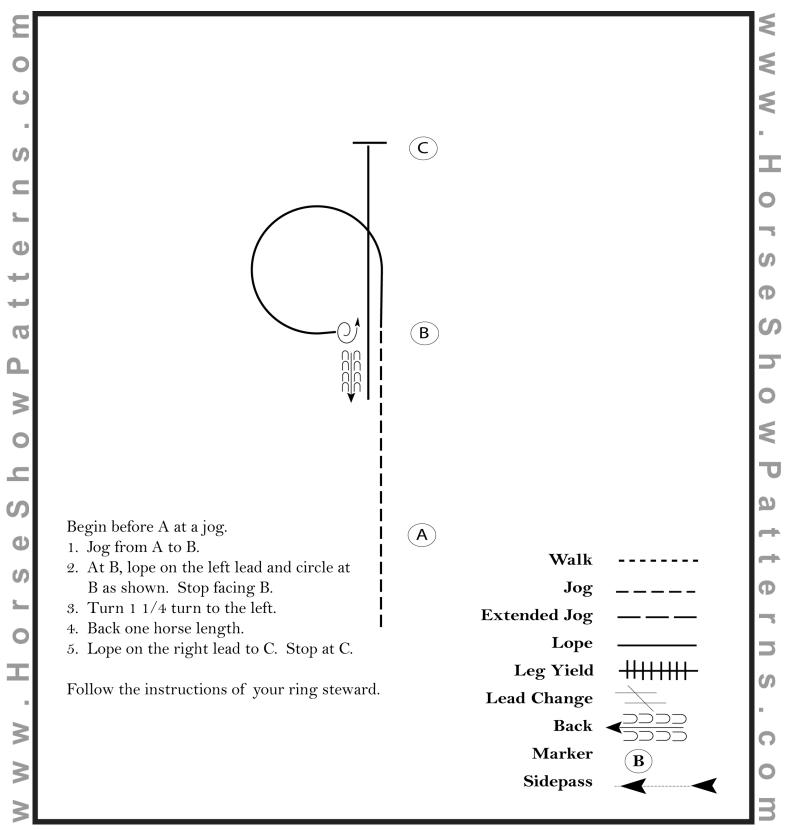
Show Date: 09-15-2017 09-17-2017



[RR/4]

Western Horsemanship (AQHA L1 Novice Amateur, L1 Novice Youth)

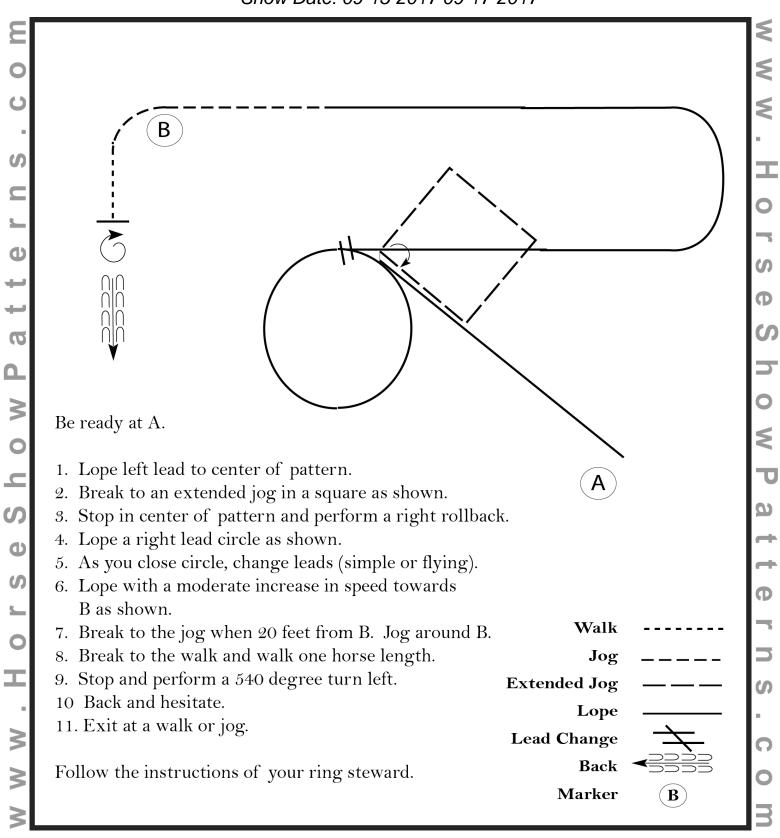
Show Date: 09-15-2017 09-17-2017



[WH/2-17]

Western Horsemanship (AQHA Amateur, Youth)

Show Date: 09-15-2017 09-17-2017



Ф

a

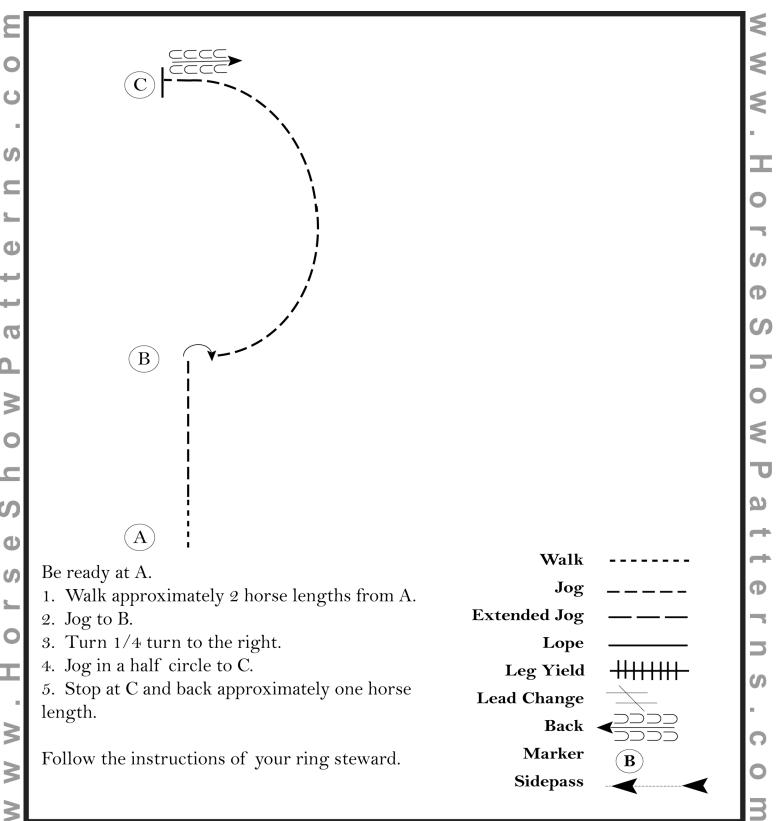
Ф

S

[WH/3-105]

Western Horsemanship (NQHA Walk & Jog)

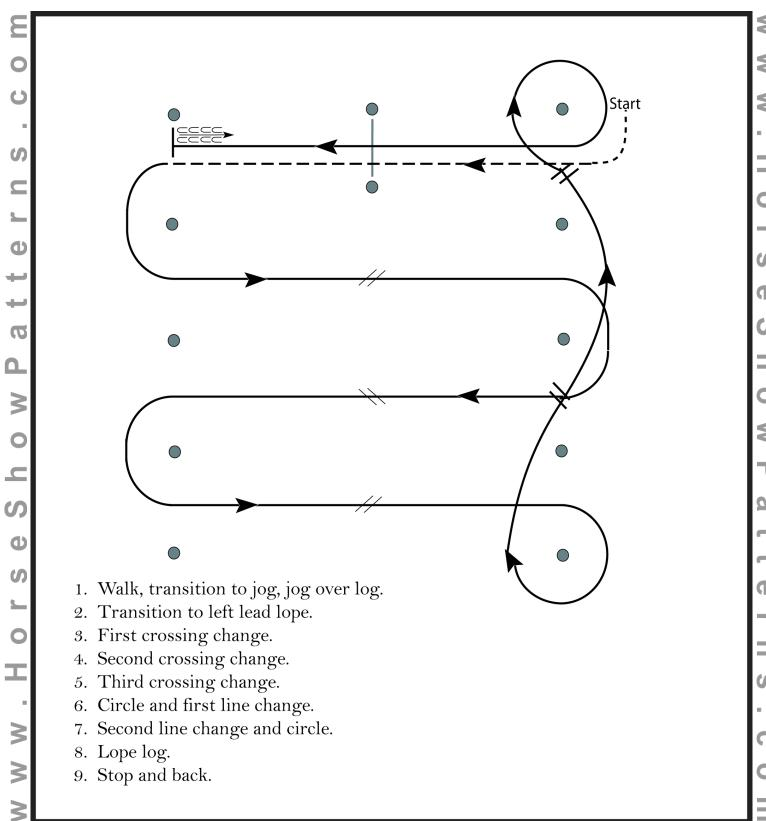
Show Date: 09-15-2017 09-17-2017



[WH/WT-59]

Western Riding (AQHA L1 Novice Amateur, L1 Novice Youth)

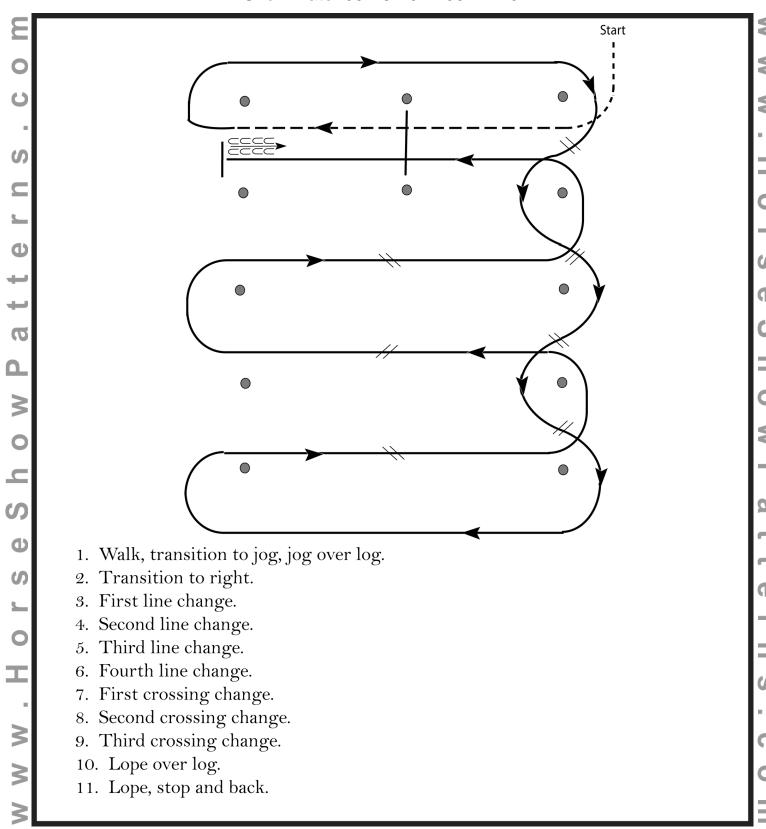
Show Date: 09-15-2017 09-17-2017



[WR/GP-2]

Western Riding (AQHA Amateur, Youth, Open)

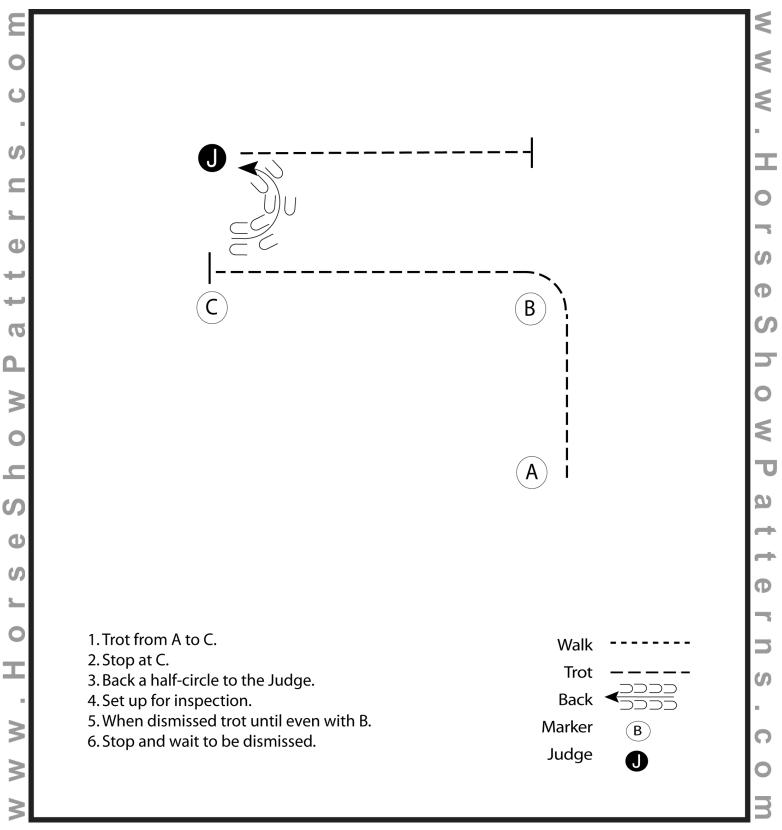
Show Date: 09-15-2017 09-17-2017



[WR/OP-4]

Showmanship At Halter (AQHA L1 Novice Amateur, L1 Novice Youth)

Show Date: 09-15-2017 09-17-2017

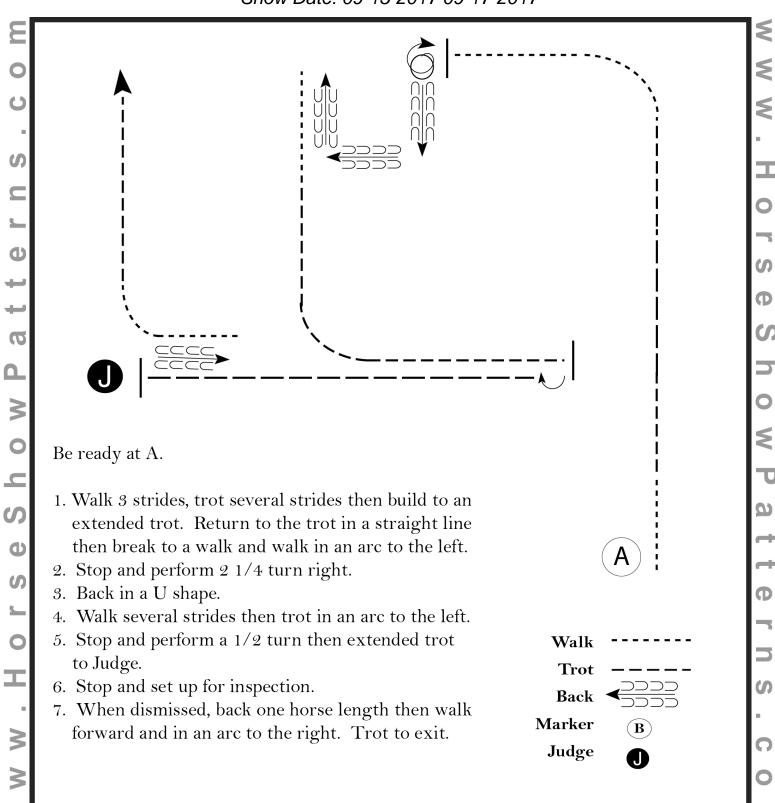


Pattern Provided by:

[S/2-10]

Showmanship At Halter (AQHA Amateur, Youth)

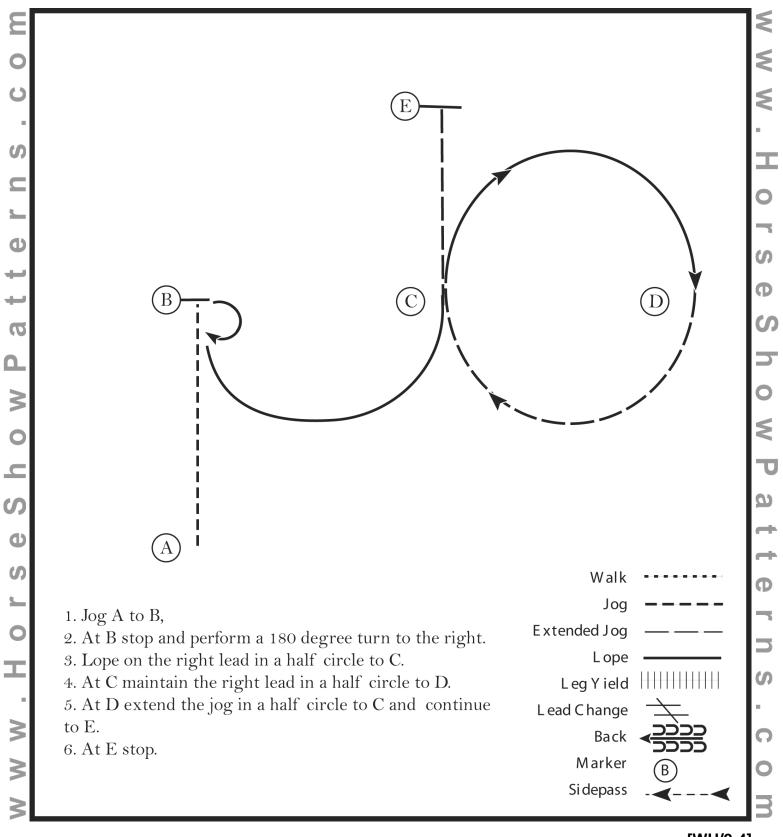
Show Date: 09-15-2017 09-17-2017



[S/3-112]

Western Horsemanship (NQHA instapklasse)

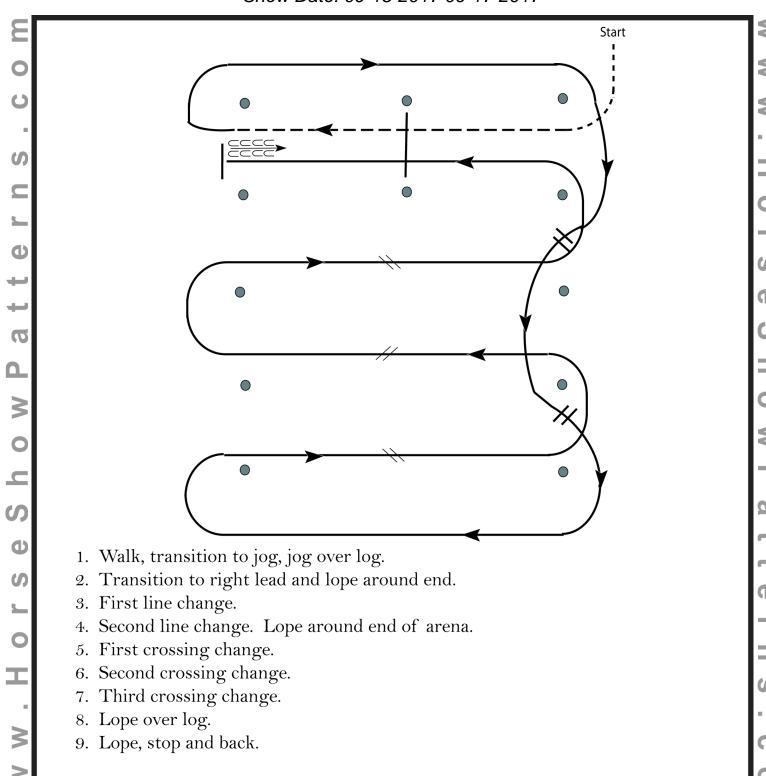
Show Date: 09-15-2017 09-17-2017



[WH/2-4]

Western Riding (AQHA Green, NQHA instapklasse)

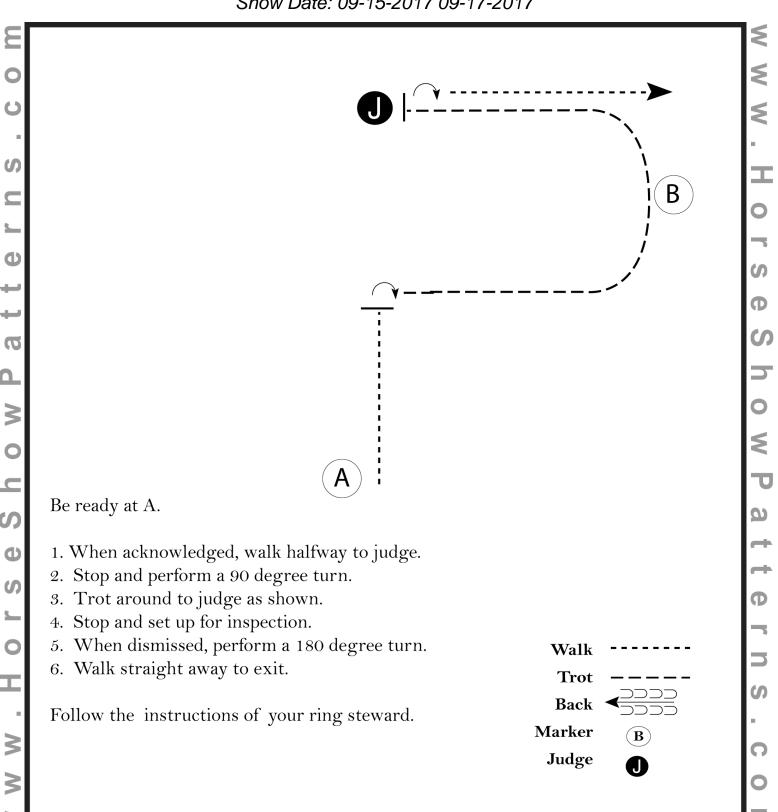
Show Date: 09-15-2017 09-17-2017



[WR/GP-3]

Showmanship At Halter (NQHA instapklasse)

Show Date: 09-15-2017 09-17-2017



Pattern Provided by:

[S/2-64]